



Ministry of Health and Social Services Republic of Namibia

	NAMIBIA COVID-19 SITU	JATION REPORT NO. 98	
Outbreak Name	COVID-19 outbreak	Country affected	Namibia
Date & Time of	24.06.2020	Investigation start	13 March 2020
this report	22:15 hrs	Date	
Prepared by	Surveillance Team		

Confirmed cases	Active Cases	Recoveries	Death
102	81 (79,4%)	21 (20.6%)	0

1. HIGHLIGHTS/SITUATION UPDATE (As of 24/06/2020)

- ➤ On 22 June 2020, His Excellency, The President of the Republic of Namibia announced that the country (with exception of some Local Authority Areas in Erongo region), will migrate to stage 4 of the lockdown (effective from midnight, 29 June 2020 -17 September 2020)
- > Stage 3 restrictions will be imposed on Walvis Bay, Swakopmund, and Arandis Local Authority Areas (effective from midnight 22 June 2020 until midnight 06 July 2020).
 - > Today (24.06.2020) 25 new cases were reported from Khomas (2) and Erongo (23) region.
 - ➤ In total, Namibia reported 102 COVID-19 cases and 21 recoveries with 0 deaths.
 - > Sixty-one 61 (59.8%) cases are local transmissions while 41 (40.2%) are imported.
 - > Cumulatively, twenty (20) cases were identified during active case search.
 - \triangleright No death has been recorded, thus case fatality rate is 0%
 - > Seven regions are affected with Erongo reporting the highest number of cases; 62 (63.7%).
 - More women 55 (54%) are affected compared to men 47 (46.1%).
 - Most cases (75.5%) are between the age group 20 and 49.
 - > Of the 25 cases reported today; 6 are symptomatic while 19 are asymptomatic.

2. Epidemiological Situation in Namibia

Information on confirmed cases are available on Namibia's COVID-19 dashboard at https://cutt.ly/Covid-19-situation-Namibia

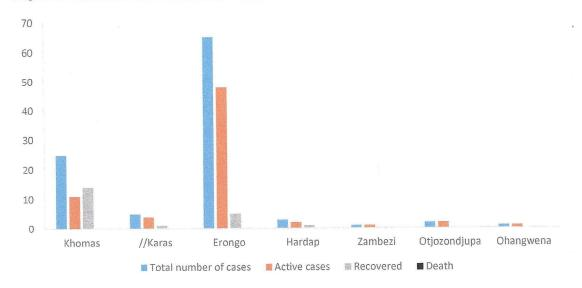


Figure 1. Distribution of confirmed covid-19 cases in namibia by region as of 24 June 2020

Since 14 March 2020, when the COVID-19 outbreak was declared in Namibia, a total of 102 cases have been confirmed. Seven (7) regions have so far been affected, of which Erongo region recorded the highest number of cases; 65 (63.7%) while Zambezi and Ohangwena recorded the least 1 (0.98%).

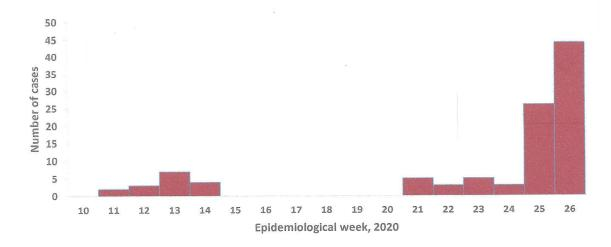


Figure 2. Epi-curve for confirmed covid-19 cases as of 24 June 2020

Namibia recorded its cases of COVID-19 during the epidemiological weeks displayed in figure 2 above. Most, 42 (41.2%) of the cases were recorded in week 26.

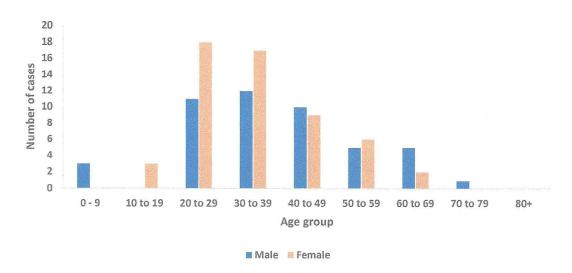


Figure 3. Age and sex distribution of COVID-19 confirmed cases as of 24 June 2020

As presented in figure 3 above, more female cases; 55 (54%) were recorded; compared to male cases 47 (46%).

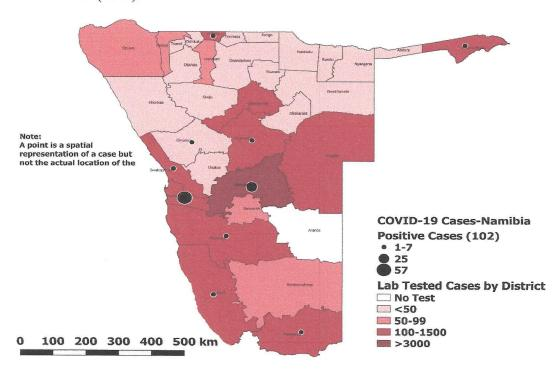


Figure 4. Distribution of suspected and confirmed COVID-19 cases in Namibia by District, 24 June 2020

3. SURVEILLANCE ACTIVITIES

• Call centre continue operations for 24 hours every day; **2232** calls were answered at the hotline today (24.06.2020), with **12** alerts investigated.

3.1. CONTACT TRACING SUMMARY

Table 1: National contacts tracing summary for COVID-19 as of 24 June 2020

Variables	High	Medium	Low	Total
Total Number of contacts listed for follow up (potential)	330	180	445	955
Total Number of contacts identified (cumulative)	330	180	418	928
Total number of Contacts never reached	0	0	27	27
Total Number of contacts lost to follow up	0	2	5	7
Total Number of contacts that developed signs & symptoms	38	5	12	55
Total Number of contacts that tested positive (became cases)	10	1	0	11
Number of active contacts monitored/followed in the last 24hrs	45	25	24	94
Total number of Contacts completed 14-days follow up	198	104	301	603

As of 24 June 2020, a total of 955 contacts of confirmed cases have been identified. A total of 603 contacts have completed their 14 days of follow up, and 94 active contacts were monitored today (Table 1).

Table 2: Number of people in mandatory quarantine facilities as of 24 June 2020

Region	Quarantined 24 hours	Cumulative # of people	Number people discharged	Number of people in quarantine now
Kunene	0	56	53	3
Omaheke	0	109	91	18
Kavango	0	86	62	24
Omusati	1	113	100	13
Oshana	33	86	24	62
Ohangwena	27	257	196	61
Hardap	0	205	163	42
Otjozondjupa	38	408	330	78
Khomas	3	1116	876	240
Zambezi	3	406	349	57
//Kharas	3	449	351	98
Erongo	85	286	194	92
Oshikoto	0	66	48	18
Total	193	3643	2837	806

As of 24 June 2020, a total of 3643 persons have been placed into supervised quarantine facilities around the country. Of the total, 2837 have been discharged and 806 are currently quarantined (Table 2).

3.2. LABORATORY INVESTIGATIONS

Table 3: COVID-19 specimens recorded at NIP and Path care Laboratories as of 24 June 2020

Variables	Laboratory				
	NIP Path care		South Africa	Total	
Total sample received by the Laboratory	6718	1349	-	8067	
Total sample tested	5937	1303	<u> </u>	7240	
Total sample re-tested	691	38	-	729	
Total positive results	92	9	1	102	
Total negative results	5845	1294	-	7139	
Total sample discarded	68	8		76	
Invalid results	0	0		0	
Total pending results	22	0		22	
Total new suspected cases in last 24 hours	141	25		166	

As of 24 June 2020, a total of **7969** (including **729 re-tested**) COVID-19 specimens have been tested in the two laboratories (NIP and Path Care) as per **Table 3** below:

4. POINTS OF ENTRY

- Screening of incoming travellers and inspection of trucks at points of entry and check points are ongoing.
- Daily reporting on ground crossing transports at all designated Points of Entry is ongoing (Table 4)

Table 4. Distribution of incoming truck drivers by country of departure and destination regions on 24 June 2020

D // //	Country of departure						Total
Destination	RSA	Zambia	Botswana	DRC	Angola	Zimbabwe	Totai
//Kharas	74	0	0	0	0	0	74
Khomas	160	0	9	0	0	0	169
Omusati	1	. 0	0	0	0	0	1
Oshana	9	0	1	0	1	0	11
Otjozondjupa	6	0	5	0	0	0	11
Kavango	2	0	1	0	0	0	3
Ohangwena	11	0	0	0	3	0	14
Hardap	9	0	0	0	0	0	9
Kunene	2	0	0	0	0	0	2
Omaheke	0	0	0	0	0	0	0
Oshikoto	3	0	0	0	1	0	4
Zambezi	0	0	0	0	0	0	0
Erongo	20	26	14	2	1	1	64
Total	297	26	30	2	6	1	362

• The majority 297 (82%) of the truck drivers departed from South Africa to various regions. The largest number of truck drivers were heading to Khomas 169 (46.7%).

5. COUNTRY COORDINATION, PLANNING AND MONITORING:

- Plans are under way for integrated support visits to other regions (Zambezi, Kavango, Ohangwena, Omusati, Kunene, and Oshana region).
- Preparatory work for the Health Development Partners virtual; meeting was held on 24 June 2020. A template has been shared with pillar leads for inputs.

6. CASE MANAGEMENT:

- Out of the 102 cumulative confirmed cases, 21 have recovered after testing negative twice for COVID-19 at 48 hours' interval.
- Of the 81 active cases, 1 is still in ICU and is clinically stable. His clinical condition continues to emprove.
- Implementation of the 4th version of Case Management SOPs.
- Establishment of support capacity strengthening measures.

7. INFECTION PREVENTION AND CONTROL:

- IPC activities are ongoing:
 - O Distribution of PPE according to the Regional plans.
 - o Monitoring of IPC in health facilities

8. LOGISTICS:

- Facilitation of the allocation of quarantine facilities around the country and transportation of discharged people from quarantine facilities is ongoing.
- Sourcing, procuring, receiving and distributing commodities.
- Updating commitment and stock registers daily.
- Distributed medical commodities (suction machines and ventilators) to Erongo region.

9. CHALLENGES:

- Inadequate isolation units at health facilities in the regions.
- Inadequate PPE
- Inadequate nasopharyngeal swabs and appropriate transport media.

10. RECOMMENDATIONS AND WAY FORWARD:

- Establish fully equipped isolation units at health facilities in the regions.
- Logistics pillar to continue with the procurement and distribution of sufficient PPE to the regions to ensure that response is not interrupted.
- NIP to continue sourcing for swabs and appropriate transport media.

Approved:

Incident Manager

Date: 24 June 2020

Secretariat

For enquiries, please contact

Namibia Public Health Emergency Operations Centre;

Email: PHEOC@mhss.gov.na

Hotline Toll-free: 0800 100 100

Hotline Whatsapp: 085 1100 100